BGS₁₂A

Tiny, but ESD-robust SPDT switch with no external components required



THE BGS12A is Infineon's first product in its new Radio Frequency (RF) switch family. The BGS12A is a general purpose Single-Pole, Double-Throw (SPDT) RF switch, designed for power levels of up to 2odBm, with a P-1dB above 3odBm.

Product features

Manufactured using a unique RF-CMOS technology, this switch does not require external DC-blocking capacitors and the control logic is fully integrated. All interfaces are protected against Electrostatic Discharge (ESD) of at least 1.5kV HBM (Human Body Model). The BGS12A comes in a fine-pitch Wafer-Level Package (WLP), offering smallest size and height. It is ideal for use in low and medium-power applications up to 3GHz.

Customer Values

- Cost and space saving by reduced BOM
- Improved yield due to less ESD failures during production
- 60% less PCB/LTCC space compared with smallest packaged product on the market
- Reduced filter effort due to low harmonic level

Features

- Fine-pitch WLP with smallest dimensions at 0.79 x 0.54mm²
- ESD of at least 1.5kV HBM at all ports
- No external blocking capacitor required
- On-chip control logic
- Single control line
- Low harmonic distortion

Applications

- RF modules
- Mobile phones
- Game consoles
- Data cards
- Tuners
- Remote Keyless Entry (RKE) systems

Electrical key parameter of BGS12A

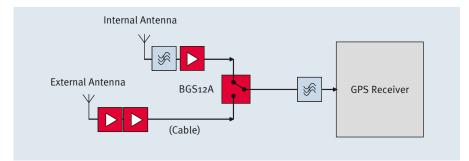
Frequency [GHz]	Insertion loss [dB]	Isolation [dB]	P-1dB [dBm]	2nd/3rd harmonic [dBc]
1.0	0.3	34	>30	-90
2.0	0.6	27	>30	-90

www.infineon.com/RFswitches

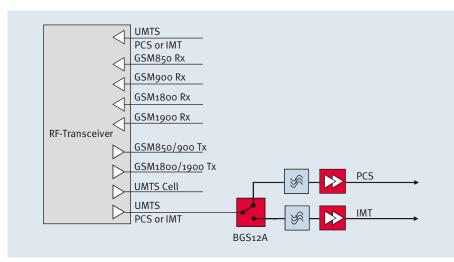
Small Signal Discretes



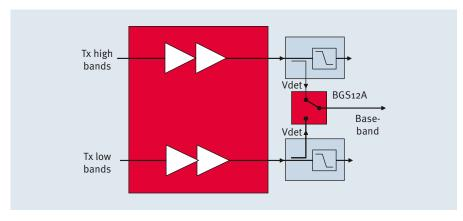
Application Examples



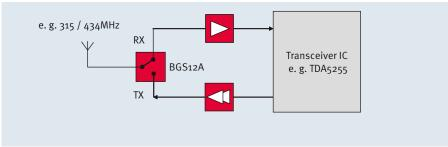
GPS receiver with 2nd external antenna



UMTS-multiband application with interstage switch



Power detection switch used in Dual Band Power Amplifier



RKE / Car Alarm Transceiver Solution (KeyFob and Car Unit)

How to reach us: http://www.infineon.com

Published by Infineon Technologies AG 81726 Munich, Germany

© 2008 Infineon Technologies AG All Rights Reserved.

Legal Disclaimer

The information given in this Product Brief shall in no event be regarded as a guarantee of conditions or characteristics. With respect to any examples or hints given herein, any typical values stated herein and/or any information regarding the application of the device, Infineon Technologies hereby disclaims any and all warranties and liabilities of any kind, including without limitation, warranties of non-infringement of intellectual property rights of any third party.

Information

For further information on technology, delivery terms and conditions and prices, please contact the nearest Infineon Technologies Office (www.infineon.com).

Warnings

Due to technical requirements, components may contain dangerous substances. For information on the types in question, please contact the nearest Infineon Technologies Office.

Infineon Technologies components may be used in life-support devices or systems only with the express written approval of Infineon Technologies, if a failure of such components can reasonably be expected to cause the failure of that life-support device or system or to affect the safety or effectiveness of that device or system. Life support devices or systems are intended to be implanted in the human body or to support and/or maintain and sustain and/or protect human life. If they fail, it is reasonable to assume that the health of the user or other persons may be endangered.