

January 2015

### **Inductors for Power Circuits**

Multilayer Ferrite

**MLP Series** 

MLP2016 Type

**MLP2016** 

2016 [0806 inch]\*

\* Dimensions Code JIS[EIA]



### REMINDERS FOR USING THESE PRODUCTS

Before using these products, be sure to request the delivery specifications.

### **SAFETY REMINDERS**

Please pay sufficient attention to the warnings for safe designing when using these products.

⚠ REMINDERS
The storage period is less than 12 months. Be sure to follow the storage conditions (Temperature: 5 to 40°C, Humidity: 10 to 75% F or less).  If the storage period elapses, the soldering of the terminal electrodes may deteriorate.
○ Do not use or store in locations where there are conditions such as gas corrosion (salt, acid, alkali, etc.).
Before soldering, be sure to preheat components. The preheating temperature should be set so that the temperature difference between the solder temperature and chip temperature does not exceed 150°C.
Soldering corrections after mounting should be within the range of the conditions determined in the specifications.  If overheated, a short circuit, performance deterioration, or lifespan shortening may occur.
When embedding a printed circuit board where a chip is mounted to a set, be sure that residual stress is not given to the chip due to the overall distortion of the printed circuit board and partial distortion such as at screw tightening portions.
Self heating (temperature increase) occurs when the power is turned ON, so the tolerance should be sufficient for the set thermal design.
Carefully lay out the coil for the circuit board design of the non-magnetic shield type.  A malfunction may occur due to magnetic interference.
Use a wrist band to discharge static electricity in your body through the grounding wire.
On not expose the products to magnets or magnetic fields.
On not use for a purpose outside of the contents regulated in the delivery specifications.
The products listed on this catalog are intended for use in general electronic equipment (AV equipment, telecommunications equipment, home appliances, amusement equipment, computer equipment, personal equipment, office equipment, measurement equipment, industrial robots) under a normal operation and use condition.  The products are not designed or warranted to meet the requirements of the applications listed below, whose performance and/or quality require a more stringent level of safety or reliability, or whose failure, malfunction or trouble could cause serious damage to society, person or property.
If you intend to use the products in the applications listed below or if you have special requirements exceeding the range or condition

- (1) Aerospace/Aviation equipment
- (2) Transportation equipment (cars, electric trains, ships, etc.)
- (3) Medical equipment
- (4) Power-generation control equipment

set forth in the each catalog, please contact us.

- (5) Atomic energy-related equipment
- (6) Seabed equipment
- (7) Transportation control equipment

- (8) Public information-processing equipment
- (9) Military equipment
- (10) Electric heating apparatus, burning equipment
- (11) Disaster prevention/crime prevention equipment
- (12) Safety equipment
- (13) Other applications that are not considered general-purpose applications

When designing your equipment even for general-purpose applications, you are kindly requested to take into consideration securing protection circuit/device or providing backup circuits in your equipment.

INDUCTORS &TDK

# **Inductors for Power Circuits**Multilayer Ferrite

Product compatible with RoHS directive
Halogen-free
Compatible with lead-free solders

### **Overview of MLP2016 Type**

#### FEATURES

- A low-loss magnetic material is used so that a low-loss inductor for the power supply circuit can be achieved.
- In addition to the inductance value, product types with various features are available so that they can be compatible with different usages.

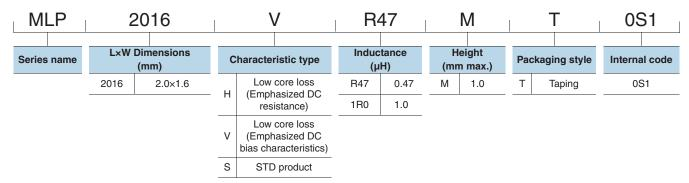
H Type: This product uses a low-loss material and has low DC resistance.

- \* Optimal for when heavy load power efficiency is important.
- V Type: As with the H type, this product with a low-loss magnetic material and that has good DC superimposition type characteristics.
  - \* Optimal for when light load power efficiency is important.
- S Type: STD product lineup that includes a wide L value and various sizes.

#### **APPLICATION**

Smart phones, tablet terminals, digital cameras, video cameras, HDDs, power supply modules, etc.

#### PART NUMBER CONSTRUCTION



### ■ OPERATING TEMPERATURE RANGE, PACKAGE QUANTITY, PRODUCT WEIGHT

	Temperat	ure range	Package quantity	Individual weight
Туре	Operating temperature*	Storage temperature**		
	(°C)	(°C)	(pieces/reel)	(mg)
MLP2016	-40 to +125	-40 to +85	3,000	12

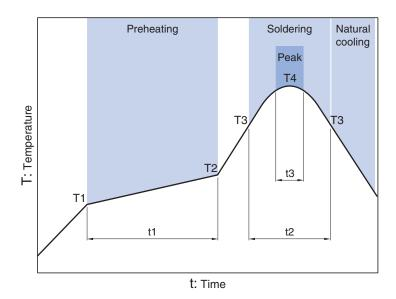
<sup>\*</sup> Operating temperature range includes self-temperature rise.

<sup>\*\*</sup> The Storage temperature range is for after the circuit board is mounted.

RoHS Directive Compliant Product: See the following for more details related to RoHS Directive compliant products. http://product.tdk.com/en/environment/rohs/

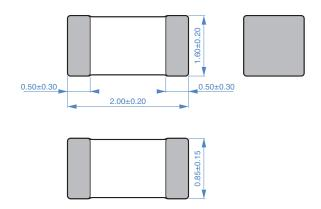
O Halogen-free: Indicates that CI content is less than 900ppm, Br content is less than 900ppm, and that the total CI and Br content is less than 1500ppm.

### ■ RECOMMENDED REFLOW PROFILE



Preheating Soldering Peak Temp. Temp. Temp. Time Time Time T1 T2 Т3 **T**4 t3 150°C 180°C 60 to 120s 230°C 30 to 60s 250 to 260°C 10s max.

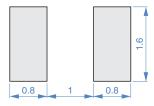
### ■SHAPE & DIMENSIONS





Dimensions in mm

### ■ RECOMMENDED LAND PATTERN



Dimensions in mm

### **ELECTRICAL CHARACTERISTICS**

### □ CHARACTERISTICS SPECIFICATION TABLE

Туре		Thickness	L		Measuring frequency	DC resistance	Rated current*	Part No.
		Т						
		(mm)max.	(µH)	tolerance	(MHz)	<b>(</b> Ω <b>)</b>	(mA)max.	
		1.0	0.47	±20%	2	0.055±25%	1700	MLP2016HR47MT0S1
		1.0	1.0	±20%	2	0.09±25%	1300	MLP2016H1R0MT0S1
	Low resistance	1.0	1.5	±20%	2	0.11±25%	1200	MLP2016H1R5MT0S1
	LOW resistance	1.0	2.2	±20%	2	0.11±25%	1200	MLP2016H2R2MT0S1
Low core loss		1.0	3.3	±20%	2	0.12±25%	1200	MLP2016H3R3MT0S1
LOW COTE 1055		1.0	4.7	±20%	2	0.16±25%	1100	MLP2016H4R7MT0S1
	Frankasi-sal	1.0	0.47	±20%	2	0.07±25%	1500	MLP2016VR47MT0S1
	Emphasized DC bias	1.0	1.0	±20%	2	0.12±25%	1200	MLP2016V1R0MT0S1
	characteristics	1.0	1.5	±20%	2	0.14±25%	1150	MLP2016V1R5MT0S1
	CHARACTERISTICS	1.0	2.2	±20%	2	0.17±25%	1000	MLP2016V2R2MT0S1
		1.0	0.47	±20%	2	0.05±30%	1600	MLP2016SR47MT0S1
		1.0	1.0	±20%	2	0.09±30%	1400	MLP2016S1R0MT0S1
STD product		1.0	1.5	±20%	2	0.09±30%	1200	MLP2016S1R5MT0S1
	1.0	2.2	±20%	2	0.11±30%	1200	MLP2016S2R2MT0S1	
		1.0	4.7	±20%	2	0.27±30%	800	MLP2016S4R7MT0S1

<sup>\*</sup> Rated current: Current assumed when temperature has risen to 40°C max.

Measurement item	Product No.	Manufacturer
L	4294A+16034G	Agilent Technologies
DC resistance	Type-7561	Yokogawa

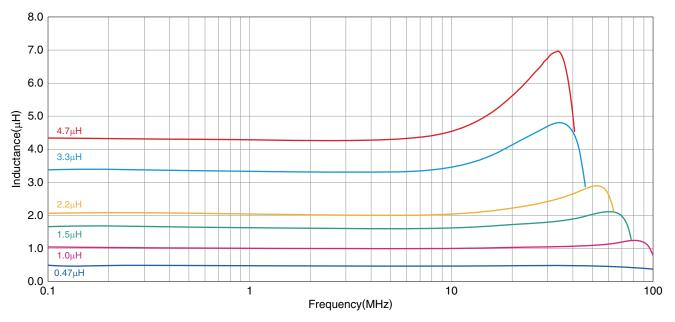
<sup>\*</sup> Equivalent measurement equipment may be used.



# MLP2016 Type (H characteristic product, T dimension of the product 1.0mm max.)

### **ELECTRICAL CHARACTERISTICS**

#### L FREQUENCY CHARACTERISTICS GRAPH



Product No.	Manufacturer
4294A+16034G	Agilent Technologies

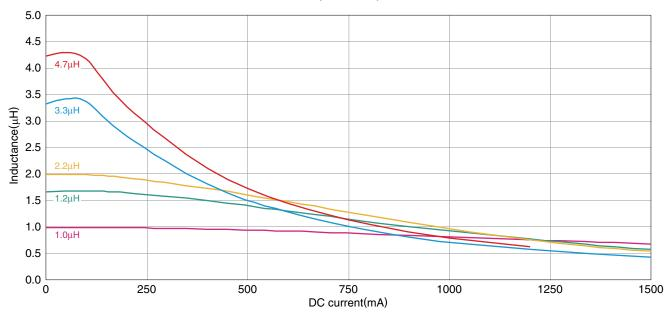
<sup>\*</sup> Equivalent measurement equipment may be used.



### MLP2016 Type (H characteristic product, T dimension of the product 1.0mm max.)

### **ELECTRICAL CHARACTERISTICS**

### □INDUCTANCE VS. DC BIAS CHARACTERISTICS GRAPH (EXAMPLE)



Product No.	Manufacturer
4285A+42841A+42842C+42851-61100	Agilent Technologies

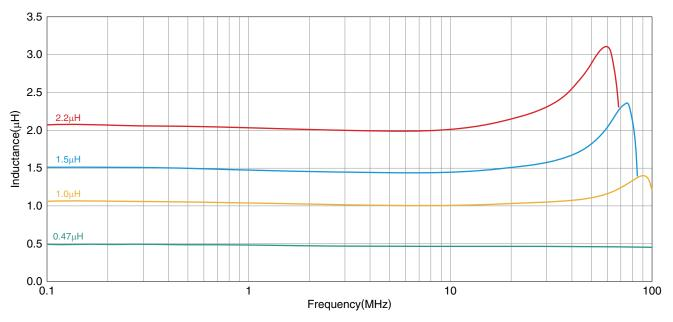
<sup>\*</sup> Equivalent measurement equipment may be used.



## MLP2016 Type (V characteristic product, T dimension of the product 1.0mm max.)

### **ELECTRICAL CHARACTERISTICS**

### L FREQUENCY CHARACTERISTICS GRAPH



Product No.	Manufacturer
4294A+16034G	Agilent Technologies

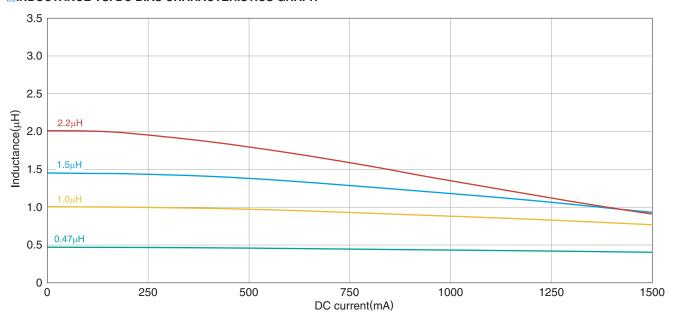
<sup>\*</sup> Equivalent measurement equipment may be used.



# MLP2016 Type (V characteristic product, T dimension of the product 1.0mm max.)

### **ELECTRICAL CHARACTERISTICS**

### □INDUCTANCE VS. DC BIAS CHARACTERISTICS GRAPH



Product No.	Manufacturer
4285A+42841A+42842C+42851-61100	Agilent Technologies

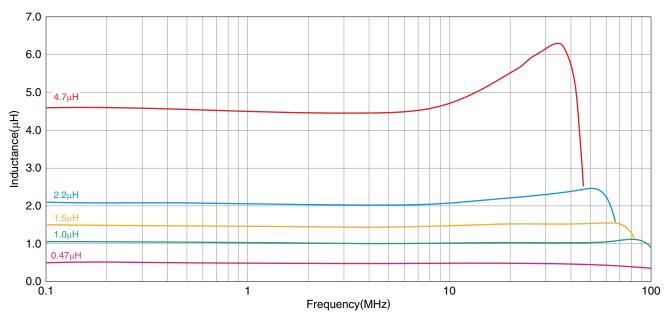
<sup>\*</sup> Equivalent measurement equipment may be used.



# MLP2016 Type (S characteristic product, T dimension of the product 1.0mm max.)

### **ELECTRICAL CHARACTERISTICS**

### L FREQUENCY CHARACTERISTICS GRAPH



Product No.	Manufacturer
4294A+16034G	Agilent Technologies

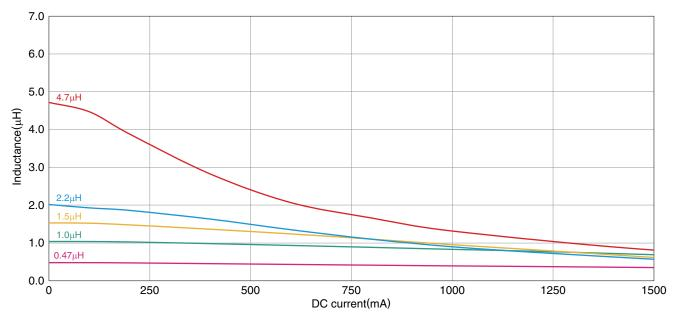
<sup>\*</sup> Equivalent measurement equipment may be used.



# MLP2016 Type (S characteristic product, T dimension of the product 1.0mm max.)

### **ELECTRICAL CHARACTERISTICS**

### □INDUCTANCE VS. DC BIAS CHARACTERISTICS GRAPH

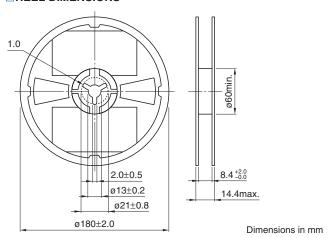


Product No.	Manufacturer
4285A+42841A+42842C+42851-61100	Agilent Technologies

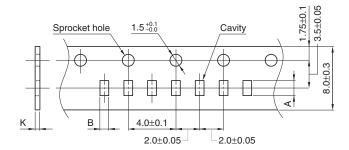
<sup>\*</sup> Equivalent measurement equipment may be used.

### **■PACKAGING STYLE**

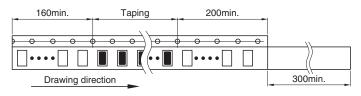
### **REEL DIMENSIONS**



#### **TAPE DIMENSIONS**



Type	Α	В	K
MLP2016	2.3±0.2	1.5±0.2	1.1max.



Dimensions in mm