

5 x 15mm Fast-Acting Glass Tube Fuses C517 Series



Description

- · Axial-leaded fast-acting
- 5 x 15mm physical size
- Nickel-plated brass endcap construction
- Optional sleeve is flexible flouropolymer (UL Flammability rating VW-1).
- UL Listed product meets standard UL 248-14
- · High breaking capacity for lighting ballast applications

Electrical Characteristics				
Rated Current	Amp Rating Opening Time			
ЗА	100%	None		
	135%	60 minutes max.		
	200%	2 seconds max.		

Agency Information

- UL Listed Card: C517 3A (Guide JDYX, File E19180)
- UL Recognition Card: C517 3A (Guide JDYX2, File E19180)
- CSA Certification Card: 3A (Class 1422-01, File 53787)


Ordering

Specify product code

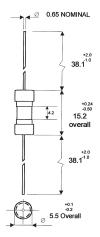
 Insert packaging code prefix before part number. E.g. BK(or TR2)/C517-3-R

Specify option code, if desired

 For insulation sleeve, insert "S" after part series. E.g. BK/C517S-3-R



Dimensions - (mm)Drawing Not to Scale



With TR2 packaging code, lead wire length is 20.3mm

Data Sheet 2025

Specifications					
Part Number	Voltage Rating	Interrupting Rating at Rated Voltage (amps)	Typical DC Cold Resistance*	Typical Melting I²t**	Typical Voltage
	Vac	Vac	(Ω)	AC	Drop (mV)***
	350 [†]	100A			
C517-3A	250	100A	0.0345	5.87	141.7
	125	10,000A			

^{*} DC Cold Resistance (Measured at <10% of rated current)

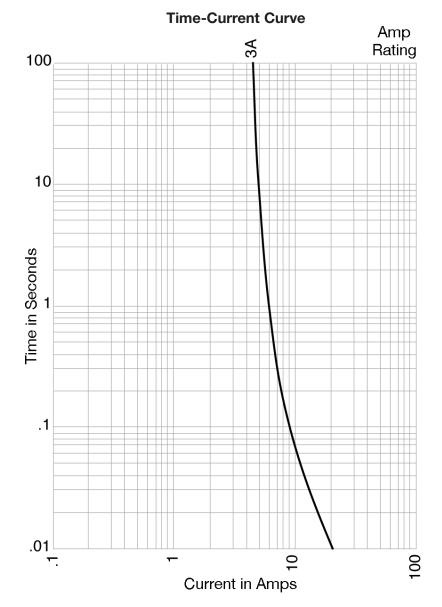
COOPER Bussmann

0210 BU-SB09717 Page 1 of 2

^{**} Typical Melting I²t (A²Sec) (Minimum I²t at 10 times rated current)

^{***}Typical Voltage Drop (Voltage drop was measured at 25°C ambient temperature at rated current)

^{† 350}Vac is UL Recognized



Packaging Code			
Packaging Code Prefix	Description		
BK	100 fuses packed into a cardboard carton		
TR2	1,500 fuses packed into tape on a reel (20.3mm lead wire length)		

Option Code		
Option Code	Description	
S	Insulation Sleeve	

The only controlled copy of this Data Sheet is the electronic read-only version located on the Cooper Bussmann Network Drive. All other copies of this document are by definition uncontrolled. This bulletin is intended to clearly present comprehensive product data and provide technical information that will help the end user with design applications. Cooper Bussmann reserves the right, without notice, to change design or construction of any products and to discontinue or limit distribution of any products. Cooper Bussmann also reserves the right to change or update, without notice, any technical information contained in this bulletin. Once a product has been selected, it should be tested by the user in all possible applications.

Life Support Policy: Cooper Bussmann does not authorize the use of any of its products for use in life support devices or systems without the express written approval of an officer of the Company. Life support systems are devices which support or sustain life, and whose failure to perform, when properly used in accordance with instructions for use provided in the labeling, can be reasonably expected to result in significant injury to the user.

© 2010 Cooper Bussmann St. Louis, MO 63178 www.cooperbussmann.com







Data Sheet 2025



0210 BU-SB09717 Page 2 of 2